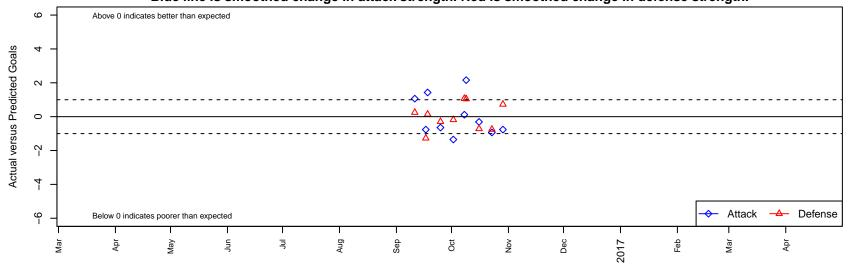
CDA Slammers FC HB Nichols G01

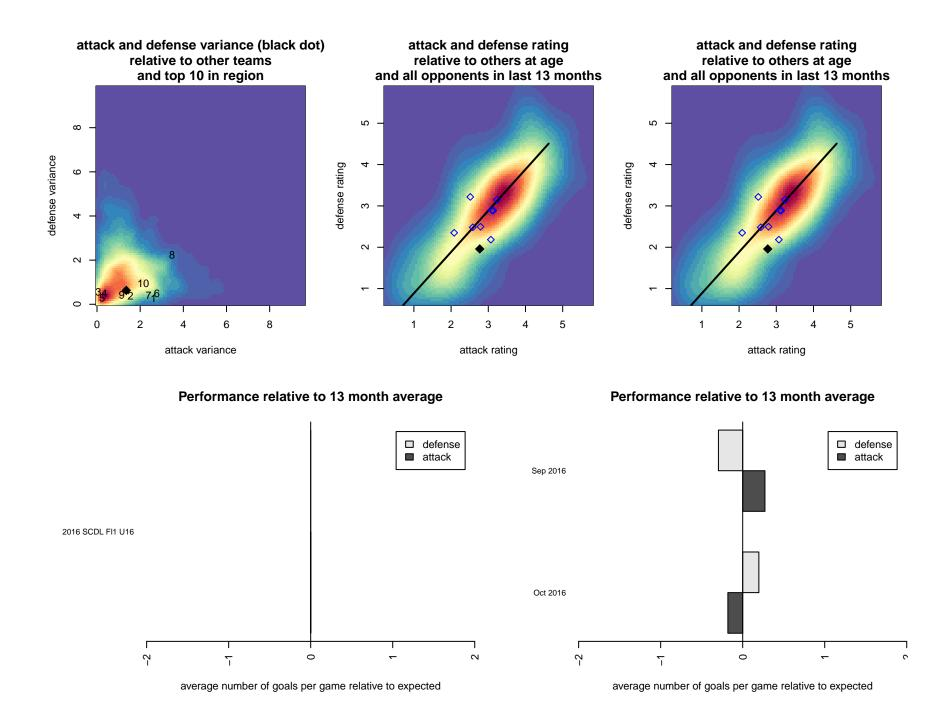
alt names used:

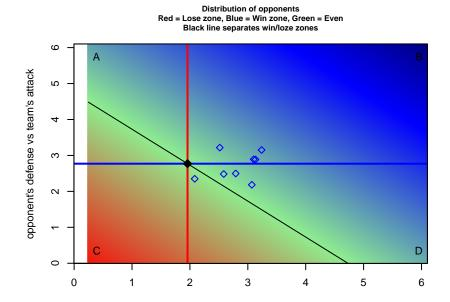
Venues played: 2016 SCDL FI1 U16

, CAS G01 total strength=1482 attack=15.96 defense=7.09 fall league = SCDL FI1 U16

CDA Slammers FC HB Nichols G01 Dots are actual minus expected GF (blue circles) and GA (red triangles). Blue line is smoothed change in attack strength. Red is smoothed change in defense strength.







opponent's attack vs team's defense olot. A=Neither has attack advantage, B=Opponent has both attack and defense advantage, C=Opponent has both attack and defense disadvantage, D=Both have

date	home		away		venue	pred.home	pred.away
2016-10-29	CDA Slammers SC HB Academy G01	3	CDA Slammers FC HB Nichols G01	0	2016 SCDL FI1 U16	3.73	0.76
2016-10-23	Legends FC West G01	4	CDA Slammers FC HB Nichols G01	0	2016 SCDL FI1 U16	3.24	0.94
2016–10–16	CDA Slammers FC HB Nichols G01	1	Strikers FC South Bay Black G01	3	2016 SCDL FI1 U16	1.31	2.28
2016–10–09	CDA Slammers FC HB Nichols G01	4	Beach FC –Unk G01	2	2016 SCDL FI1 U16	1.84	3.05
2016-10-08	Beach FC Kaufman G01	2	CDA Slammers FC HB Nichols G01	1	2016 SCDL FI1 U16	3.07	0.88
2016-10-02	CDA Slammers FC HB Nichols G01	0	LA Galaxy SB Gold G01	2	2016 SCDL FI1 U16	1.35	1.82
2016-09-25	Pateadores Long Beach Blue G01	2	CDA Slammers FC HB Nichols G01	0	2016 SCDL FI1 U16	1.70	0.64
2016-09-18	CDA Slammers FC Cerritos G01	1	CDA Slammers FC HB Nichols G01	3	2016 SCDL FI1 U16	1.14	1.57
2016-09-17	CDA Slammers FC HB Nichols G01	0	CDA Slammers SC HB Academy G01	5	2016 SCDL FI1 U16	0.76	3.73
2016-09-11	CDA Slammers FC HB Nichols G01	2	Legends FC West G01	3	2016 SCDL FI1 U16	0.94	3.24